





Family-friendly TidalFit Swim Spas are an excellent alternative to a full-sized backyard pool. In addition to providing many of the same benefits as a traditional swimming pool, TidalFit is also considerably easier to maintain. TidalFit Swim Spas can be used year-round due to the pool's ability to regulate its temperature. An ideal backyard solution for family amusement.

THE COMPLETE COLLECTION







DT-19
DUAL TEMP FITS PA



DT-21
DUAL TEMP FIT SPA

BY TIDALFIT

EP-12



EP-12




ActivePlus
EP-12
(Bench Option)



EP-14



Premium EP-14



Swimmer



EP-15



REVOLUTIONARY TRUE VARIABLE SPEED

The **WaVS** true variable speed system offers swimmers a range of swim options by allowing them to adjust the swim resistance at every comfort level. Whether you're a beginner or a seasoned swimmer, this system allows you to customize your own workout routines, ranging from low to high intensity. Dive in and experience the customizable power of the WaVS swim system.





SWIM JET SYSTEMS

TidalFit's swim systems offer a convenient and private way to exercise and stay active without the need for a gym membership or traveling to a public pool. With this latest technology, TidalFit customers can customize their workout routines and target specific muscle groups to achieve their fitness goals.

WaVS VARIABLE SPEED SYSTEM

- (4) 6.0 in. Swim Jets
- (2) 3.0 HP Variable Speed Pumps

QUAD SWIM JET SYSTEM

- (4) 6.0 in. Swim Jets
- (2) 3.0 HP 1-Spd Swim Pump

(with Speed Control)

DUAL SWIM JET SYSTEM

- (2) 6.0 in. Swim Jets
- (1) 3.0 HP 1-Spd Swim Pump

THE NEW

DTL-6

DUAL TEMP FITSPA

The DTL-6 Dual Temp FitSpa features a 14-foot exercise pool with built-in stairs PLUS a luxury 6-foot hot tub with separate controls. Available in Semi-Inground or Above Ground.

Dimensions

168 in. x 163 in. x 54 in.

Water Capacity

2055 gal 7779 L

Dry Weight

3100 lbs 1406 kg

Heater

5.5 kW - 60 Hz (3.0 kW - 50 Hz)



POOL SIDE DIMENSIONS:

168 in. x 91 in. x 54 in. 427 cm x 231 cm x 137 cm

Water Capacity: Dry Weight:

1640 gal 6208 L 2250 lbs 1021 kg



SPA SIDE DIMENSIONS:

72 in. x 91 in. x 54 in. 183 cm x 231 cm x 137 cm

Water Capacity:

Dry Weight:

375 gal 1420 L

850 lbs 386 kg

• HYDROTHERAPY SYSTEM:

35 Stainless Steel Helix Jets

(2) 3.0 BHP (1.5 HP continuous) 1-Spd

WaVS VARIABLE SPEED SYSTEM

- (4) 6 in. Swim Jets
- (2) 3.0 HP Variable Speed Pumps

• QUAD SWIM JET SYSTEM

- (4) 6 in. Swim Jets
- (2) 4.0 HP 1-Spd Swim Pumps (with Speed Control)



THE NEW

DTL-8

DUAL TEMP FITSPA

The DTL-8 Dual Temp FitSpa features a 14-foot exercise pool with built-in stairs PLUS a luxury 8-foot hot tub with separate controls. Available in Semi-Inground or Above Ground.

Dimensions

168 in. x 182 in. x 54 in.

427 cm x 462 cm x 137 cm

Water Capacity

2100 gal 7949 L

Dry Weight

3197 Lb 1450 kg

Heater

5.5 kW - 60 Hz (3.0 kW - 50 Hz)



U.S. Patent No. 10,208,496

POOL SIDE DIMENSIONS:

168 in. x 91 in. x 54 in. 427 cm x 231 cm x 137 cm

Water Capacity: 1640 gal 6208 L

Dry Weight:

2250 lbs 1021 kg



SPA SIDE DIMENSIONS:

91 in. x 91 in. x 54 in. 231 cm x 231 cm x 137 cm

Water Capacity:

Dry Weight:

430 gal 1628 L

947 lbs 430 kg

• HYDROTHERAPY SYSTEM:

DT-8 45 (2) 5.0 BHP (2.5 HP continuous) 1-Spd

(1) 3.0 BHP (1.5 HP continuous) 1-Spd

DT-8 61 (1) 3.0 HP 1-Spd

(1) 5.0 BHP (2.5 HP continuous) 1-Spd (1) 3.0 BHP (1.5 HP continuous) 1-Spd

WaVS VARIABLE SPEED SYSTEM

(4) 6 in. Swim Jets

(2) 3.0 HP Variable Speed Pumps

• QUAD SWIM JET SYSTEM

(4) 6 in. Swim Jets

(2) 4.0 HP 1-Spd Swim Pumps (with Speed Control)



THE NEW

DT-19

DUAL TEMP FITSPA

The DT-19 Dual Temp FitSpa features a 13-foot exercise pool with built-in stairs PLUS a 5 person hot tub with 35 jets and separate controls. Available in Semi-Inground or Above Ground.

Dimensions

231 in. x 91 in. x 54 in. 587 cm x 231 cm x 137 cm

Water Capacity

2010 gal 7609 L

Dry Weight

2939 lbs 1333 kg

Heater

5.5 kW - 60 Hz (3.0 kW - 50 Hz)



SPA SIDE DIMENSIONS:

72 in. x 91 in. x 54 in. 183 cm x 231 cm x 137 cm

Water Capacity: Dry Weight:

375 gal 1420 L **850** lbs 386 kg



POOL SIDE DIMENSIONS:

159 in. x 91 in. x 54 in. 404 cm x 231 cm x 137 cm

Water Capacity: Dry Weight:

1635 gal 6189L **2089** lbs 948 kg

• HYDROTHERAPY SYSTEM:

35 Stainless Steel Helix Jets

(2) 3.0 BHP (1.5 HP continuous) 1-Spd

Wavs variable speed system

- (4) 6 in. Swim Jets
- (2) 3.0 HP Variable Speed Pumps

• QUAD SWIM JET SYSTEM

- (4) 6 in. Swim Jets
- (2) 3.0 HP 1-Speed Swim Pumps (with Speed Control)

THE NEW

DT-21

DUAL TEMP FITSPA

The **DT-21 Dual Temp FitSpa** features a **13-foot exercise pool** with built-in stairs PLUS an **8-foot luxury hot tub**. Available in Semi-Inground or Above Ground.

Dimensions

250 in. x 91 in. x 54 in.

Water Capacity

2055 gal 7779 L

Dry Weight

3036 lbs 1377 kg

Heater

5.5 kW - 60 Hz (3.0 kW - 50 Hz)



SPA SIDE DIMENSIONS:

91 in. x 91 in. x 54 in. 231 cm x 231 cm x 137 cm

Water Capacity: Dry Weight:

430 gal 1628 L **947** lbs 430 kg

POOL SIDE DIMENSIONS:

159 in. x 91 in. x 54 in. 404 cm x 231 cm x 137 cm

Water Capacity: Dry Weight:

1635 gal 6189L **2089** lbs 948 kg



WaVS VARIABLE SPEED SYSTEM

- (4) 6 in. Swim Jets
- (2) 3.0 HP Variable Speed Pumps

QUAD SWIM JET SYSTEM

- (4) 6 in. Swim Jets
- (2) 3.0 HP 1-Speed Swim Pumps (with Speed Control)

• HYDROTHERAPY SYSTEM:

DT-8 45 (2) 5.0 BHP (2.5 HP continuous) 1-Spd (1) 3.0 BHP (1.5 HP continuous) 1-Spd

DT-8 61 (1) 3.0 HP 1-Spd

(1) 5.0 BHP (2.5 HP continuous) 1-Spd

(1) 3.0 BHP (1.5 HP continuous) 1-Spd

DUAL TEMP STANDARD FEATURES

DUAL TEMP

- Warranty:
 - Lifetime Structure^a
 - 7-Year Surface
 - 5-Year Parts, Labor, Plumbing and Electrical
 - 2 Year Cabinet
- All Seasons Shield Covers
- SpaTouch Topside:
 Color Touchscreen Panel, WiFi Ready
 (Module Required),
 Multi-language Interface
- Heater: 5.5 kW for North America (60 Hz),
 3.0 kW for Export (50 Hz)
- Maintenance Free Grandwood Cabinet
- Full Foam with ABS Bottom

The warranty printed in the booklet is for the USA only. Please contact your local dealer for relevant warranty document in your region.

POOL SIDE

- (3) Grab Rails
- Blue LED 5 in. Spa Light
- Hi-Flo Circulation System
- BellagioFall Water Feature
- Quad Swim Jet System
- (4) 6 in. Swim Jets
- (2) 3.0 HP 1-Speed Swim Pumps (with Speed Control)

SPA SIDE

- Helix SS Jet Design
- Blue LED 3.5 in. Spa
- Hi-Flo Circulation System with Microfilter
- Dual Footblaster Jets (DT-8)

Grandwood Cabinets

Acrylic Colors







SPA SIDE:



Grey

Charcoal Black

Java

Silver Marble

White

Silver Marble

HP: Horsepower | +Color May Vary Slightly When Purchased Simultaneously On Spa Side and Pool Side | Swim Jets Are Rated at 175 GPM | ^aRefer to Owner's Manual for Full Description | **Available on Semi-Inground Models Only | ~Volumes are measured per APSP-14 testing. Volumes in field may vary by customers preference.



DUAL TEMP OPTIONAL FEATURES

SPA SIDE

- LED Lighting:
 - 1) DynaBrite (DT-8): (1) 3.5 in., (6) 2 in. LED Light, Tranquility Fall, Air Controls, Clear Footblaster (Optional)
 - 2) DynaBrite (DT-6): (1) 3.5 in., (4) 2 in. LED Light, Tranquility Fall, Air Controls
 - 3) DynaStar LED: (1) 3.5 in., (4) 2 in. LED Light
 - 4) Multicolor 10 LED
- Stereo System:
 - Premium Infinity® Sound System by Harman:
 Bluetooth Receiver, AM/FM, USB, Auxiliary Input, (4) 3 in. Speakers,
 6.5 in. Exterior Speakers, Power Subwoofer
 - 2) Bluetooth® Music Experience:

Bluetooth Receiver, AM/FM, USB, Auxiliary Input, (4) 3 in. Speakers, Subwoofer

- 3) bba[™] 2 Audio:
- Fully Integrated Bluetooth Audio Streaming, (4) 3 in. Speakers, Subwoofer Optional (2) 3 in. Patio Speakers (Stereo System 2 & 3)
- Worldwide WiFi App Module:
- 18 in. Tranquility Fall
- Pump/Heater Valves
- Footblasters Option (DTL-8 Only)
 - Clear LED Footblaster (DynaPoint or DynaBrite LED Required)
- Water Purification:
- 1) Diamond AOPTM
- 2) Crystal ProPure™ Ozone Mixing Chamber
- 3) Ozonator
- 4) FROG® @ease™ with SmartChlor™++

POOL SIDE

- LED Lighting:
- 1) DynaBrite: (8) 2 in. Lights, (1) 5 in. Light, Illuminated BellagioFall, [Illuminates (4) 6 in. Swim Jets]
- 2) Multicolor 10 LED (DTL-14 only)
- Water Purification:
- 1) Diamond AOP™
- 2) Crystal ProPure™ Ozone Mixing Chamber
- 3) Ozonator
- Pump/Heater Valves
- Aquatic Training System:
- 1) Stationary Resistant Swim
- 2) Rowing Bars and Resistant Cords

++Where Allowed By Law

SPA Side
Acrylic Upgrades:



Tuscan Sun Midnight Canyon



Storm Clouds



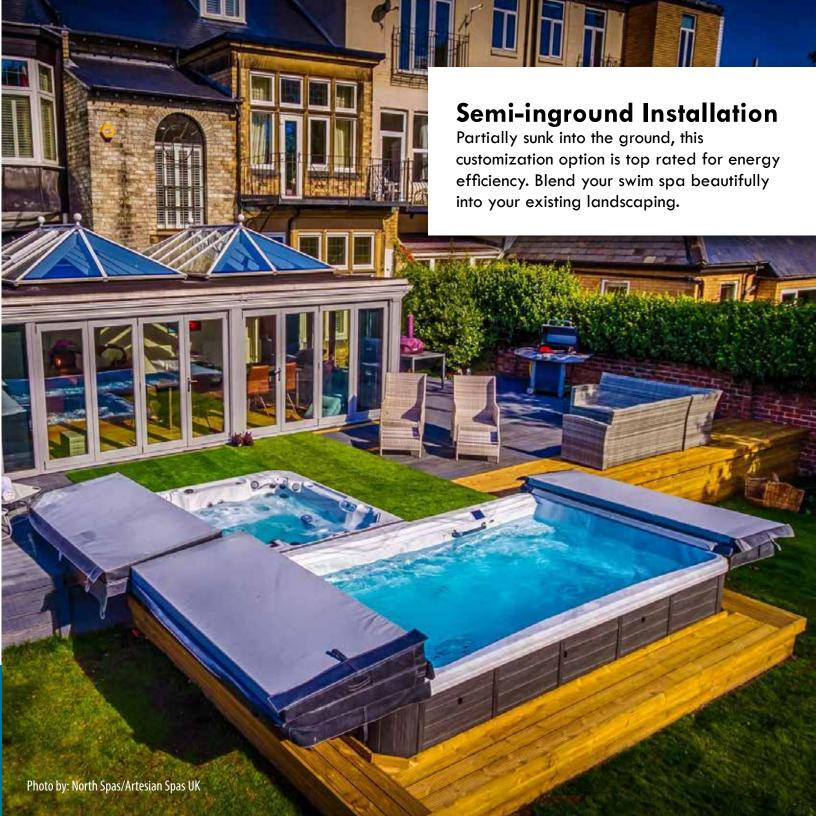
Smoky Mountains



Glacier Mountain



White Pearl



Active EP-12

Dimensions

144 in. x 91 in. x 45 in. 366 cm x 231 cm x 114 cm

Water Capacity

1195 gal 4524 L

Dry Weight

1750 lbs 794 kg

Heater

5.5 kW - 60 Hz (3.0 kW - 50 Hz)



HYDROTHERAPY SYSTEM (optional):

14 Helix Jets, 2 Whirlpool Jets, 6.0 BHP (3.0 HP continuous) 1-Spd Pump



Available in:

Above Ground



THE INTRODUCTION

The Active EP-12 is the most basic model of the line, an introduction to TidalFit Exercise Pools.

ActivePlus EP-12

Dimensions

144 in. x 91 in. x 52 in.

Water Capacity

1315 gal 4978 L

Dry Weight

2000 lbs 907 kg

Heater

5.5 kW - 60 Hz (3.0 kW - 50 Hz)



• HYDROTHERAPY SYSTEM (optional):

28 Helix Jets, 3.0 HP 1-Spd Pump, BellagioFall

Water Feature

Optional Twin Bench (Hydrotherapy Required) - 12 Helix Jets & 3.0 BHP (1.5 HP continuous) 1-Spd Pump



Available in:

- Semi-Inground
- Above Ground



• DUAL SWIM JET SYSTEM

- (2) 6 in. Swim Jets
- (1) 3.0 HP 1-Spd Swim Pump

• QUAD SWIM JET SYSTEM

- (4) 6 in. Swim Jets
- (2) 3.0 HP 1-Speed Swim Pumps (with Speed Control)

Premium EP-14

Dimensions

168 in. x 91 in. x 52 in.

427 cm x 231 cm x 132 cm

Water Capacity

1660 gal 6284 L

Dry Weight

2250 lbs 1021 kg

Heater

5.5 kW - 60 Hz (3.0 kW - 50 Hz)



• HYDROTHERAPY SYSTEM (optional):

28 Helix Jets, 3.0 HP 1-Spd Pump, BellagioFall Water Feature

Wavs variable speed system

- (4) 6 in. Swim Jets
- (2) 3.0 HP Variable Speed Pumps

QUAD SWIM JET SYSTEM


- (4) 6 in. Swim Jets
- (2) 3.0 HP 1-Speed Swim Pumps (with Speed Control)



- Available in:
 Semi-Inground
- Above Ground



Optional Twin Bench



Swimmer

Dimensions

169 in. x 91 in. x 54 in.

Water Capacity

1695 gal 6416 L

Dry Weight

2250 lbs 1021 kg

Heater

5.5 kW - 60 Hz (3.0 kW - 50 Hz)



WaVS VARIABLE SPEED SYSTEM

- (4) 6 in. Swim Jets
- (2) 3.0 HP Variable Speed Pumps

QUAD SWIM JET SYSTEM

- (4) 6 in. Swim Jets
- (2) 3.0 HP 1-Speed Swim Pumps (with Speed Control)



- Available in:
 Semi-Inground
- Above Ground



Pro **EP-15**

Dimensions

180 in. x 91 in. x 60 in.

Water Capacity

2075 gal 7855 L

Dry Weight

2400 lbs 1088 kg

Heater

5.5 kW - 60 Hz (3.0 kW - 50 Hz)



HYDROTHERAPY SYSTEM (optional)

34 Helix Jets, 6.0 BHP (3.0 HP continuous) 1-Spd Pump, BellagioFall Water Feature

WaVS VARIABLE SPEED SYSTEM

- (4) 6 in. Swim Jets
- (2) 3.0 HP Variable Speed Pumps

QUAD SWIM JET SYSTEM

- (4) 6 in. Swim Jets
- (2) 3.0 HP 1-Speed Swim Pumps (with Speed Control)



- Available in:
 Semi-Inground
- Above Ground



STANDARD FEATURES

- Warranty:
 - Lifetime Structure
 - 7-Year Surface Warranty
 - 5-Year Parts, Labor, Electrical and Plumbing
 - 2-Year Cabinet
- All Seasons Shield Covers
- SpaTouch Topside:

Color Touchscreen Panel, WiFi Ready (Module Required),

Multi-language Interface



- Heater: 5.5 kW for North America (60 Hz), 3.0 kW for Export (50 Hz)
- Maintenance Free Grandwood Cabinet
- Grab Rails: (3) Core Swimmer, (2) EP-14/EP-15, (1) EP-12
- Full Foam with ABS Bottom
- Blue LED 5 in. Spa Light
- Hi-Flo Circulation System

UPGRADES

- WaVS Variable Speed System (EP-14, Core Swimmer, EP-15)
 - (4) 6.0 in. Swim Jets
 - (2) 3.0 HP Variable Speed Pumps
- Quad Swim Jet System (ActivePlus EP-12, EP-14, Core Swimmer, EP-15)
- (4) 6.0 in. Swim Jets
- (2) 3.0 HP 1-Spd Swim Pump (with Speed Control)

Core Swimmer: BellagioFall Water Feature standard with Quad Swim Note: International EP-14 models equipped with the Dual Bench feature cannot be equipped with Quad Swim Jet System.

- Dual Swim Jet System (ActivePlus EP-12)
 - (2) 6.0 in. Swim Jets
 - (1) 3.0 HP 1-Spd Swim Pump
- Hydrotherapy System:
 - 1) Pro EP-15:

34 Helix Jets, 3.0 HP 1-Spd Pump, BellagioFall Water Feature

- 2) Premium EP-14:
 - 28 Helix Jets, 3.0 HP 1-Spd Pump, BellagioFall Water Feature Optional Twin Bench (Hydrotherapy Required) - 32 Helix Jets & 2 X 3.0 BHP (1.5 HP continuous) 1-Spd Pumps
- 3) ActivePlus EP-12:
 - 28 Helix Jets, 3.0 HP 1-Spd Pump, BellagioFall Water Feature
 Optional Twin Bench (Hydrotherapy Required) 12 Helix Jets & 3.0 BHP
 (1.5 HP continuous) 1-Spd Pump
- 4) Active EP-12:

14 Helix Jets, 2 Whirlpool Jets, 6.0 BHP (3.0 HP continuous) 1-Spd Pump

- Stereo System:
 - 1) Bluetooth® Music Experience:

Bluetooth Receiver, AM/FM, USB, Auxiliary-Input, (4) 3 in. Speakers, Subwoofer

2) bba™2 Audio:

Fully Integrated Bluetooth Audio Streaming, (4) 3 in. Speakers, Subwoofer

Optional (2) 3 in. Patio Speakers LED Lighting:

- 1) DynaBrite Max LED (EP-14/Core Swimmer/EP-15)
 - (12) 2 in. Lights, (1) 5 in. Light, Illuminates Water Feature & 6 in. Swim Jets
- 2) DynaBrite LED (EP-12)
 - (8) 2 in. Lights, (1) 5 in. Light, Illuminates BellagioFall (Hydrotherapy Required) & 6 in. Swim Jets
- 3) Multicolor 10 LED
- Water Purification:
 - 1) Diamond AOPTM
 - 2) Crystal ProPure™ Ozone Mixing Chamber
 - 3) Ozonator
- Pump/Heater Valves
- Aquatic Training System:
 - 1) Stationary Resistant Swim
 - 2) Rowing Bars and Resistant Cords
- Worldwide WiFi App Module:

Download App for Smart Device to Control Exercise Pool Wirelessly

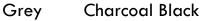


COLORS & ACCESSORIES

GRANDWOOD CABINETS

Grandwood Cabinets feature a tight grain pattern along with subtly varying shades of color.







Java

ACRYLIC COLORS



Silver Marble

ALL SEASONS SHIELD COVERS

Our All Seasons Shield Cover fabric is 100% solutiondyed polyester that's light-weight, extremely durable and does not absorb water.



Midnight Stone



Pinot

STEPS

2-Steps Available on Semi-Inground Models Only 5-Steps Available on Above-Ground Models Only



Black



Black 5-Steps





WORLDWIDE WIFI APP MODULE

The Worldwide App Module option, allows you to access your hot tub using an app on your smart device (Android $^{\text{\tiny M}}$ or iPhone $^{\text{\tiny B}}$). Gain access anywhere in your house that you can connect to your local WiFi network, or anywhere in the world you have an internet connection to your smart device via 3G, 4G, 5G or WiFi hot spots.

With the app, you can ensure that your hot tub will be ready whenever you want to take a dip. The App provides full interface control so you can set the temperature, turn pumps on and off and even set filtration cycles - all from your smartphone or tablet.

*The app's cloud access cost is free for the 1st 12 months and then \$24 per year after. If not renewed after 12 months, the app will continue to operate in local mode only. *WiFi module purchased separately.

COVER LIFTERS

A COVER LIFTER OPTION is a vital piece of equipment that serves to protect not only your spa but also the cover. With a lifter, entering your spa is a cinch.

Manual Cover Lifter



Hydraulic Cover Lifter





AQUATIC TRAINING SYSTEM

Elevate your swim spa experience by incorporating the optional rowing bars and resistance cords, allowing you to engage in a full-body workout while enjoying the water. With the stationary swim tether, you can take your swimming technique to new heights, enjoying the benefits of resistance training for improved performance.

WATER PURIFICATION

CLEAN & PURE SPA WATER

Our water purification systems virtually eliminates the need for chemicals to oxidize contaminates and organics on contact. It converts oxygen molecules "in the air" into ozone. When organics such as bacteria, viruses, and bather load are burned up in the process, it then reverts back to pure, fresh oxygen.

Proven ozone technology effectively removes water impurities and microorganisms, reduces chemical usage and requires less maintenance. Your skin will feel soft, clean and free of harsh chemicals.

Clean spa water made easy...nature's way.



SAVING TIME AND MAINTENANCE

For residential spas that effectively remove water impurities and microorganisms, reduce chemical usage, require less maintenance and provide the convenience of one unit to clean your spa day after day both domestically and internationally.

Proven, reliable and green technology for clean spa water.

Diamond AOP™

The Diamond AOPTM process combines Microfiltration, high efficiency Circulation Pump, and the AquaNovaTM UVC & Ozone Spa Sanitizer, to create a highly advanced oxidation process (AOP) for water purification.





Crystal ProPure™

Water Purification combines the Ozonator, Dynamic Injector, and the ProPure Mixing Chamber. All components work together to create an innovative water purification system.





About TidalFit Exercise Pools

The TidalFit exercise pool is built to the same world class quality standards that you would expect from May Manufacturing, LLC, who is renowned throughout the spa industry. Designed with an ideal combination of innovative engineering and artistry, the TidalFit is as constant in quality as it is in efficiency and design. Some of the most discriminating buyers acquire this exercise pool because it is intuitively user friendly, as well as being aesthetically appealing. Simply put, with its quality workmanship and exceptionally attractive features, the TidalFit is in a class of its own. TidalFit was recently seen on the ABC television show Extreme Makeover Weight Loss Edition.







www.TidalFit.com



Built in the USA for the World: TidalFit is sold in over 68 countries.















